# Initiation and maintenance of statins and aspirin after acute coronary syndromes (ANZACS-QI 11)

Andrew J. Kerr MA, MBChB;<sup>1</sup> Mansi Turaga MBChB;<sup>2</sup> Corina Grey MBChB;<sup>3</sup> Mildred Lee MSc;<sup>2</sup> Andrew McLachlan MN;<sup>2</sup> Gerry Devlin MBChB, MD<sup>4</sup>

ABSTRACT

**INTRODUCTION:** Prior New Zealand studies suggest that only approximately two-thirds of patients who present with an acute coronary syndrome (ACS) are maintained on a statin/aspirin post-discharge. This could be due to sub-optimal initiation or poor longer-term adherence.

**AIM:** To identify the pattern of statin/aspirin maintenance following ACS from initial prescription to 3 years post-discharge.

**METHODS:** All New Zealand Acute Coronary Syndrome Quality Improvement (ANZACS-QI) registry data for consecutive New Zealand residents (2007–2011), who were hospitalised with ACS, were anonymously linked to national datasets to derive a medication possession ratio (MPR) to assess medication maintenance. An MPR  $\geq$  0.8 is considered adequate maintenance.

**RESULTS:** Of the 1846 patients discharged alive, 95% were prescribed a statin at discharge and 92% were dispensed a statin within 3 months, but only 75% had a MPR  $\ge$  0.8 in the first year, and 67% in year 3. In the same cohort, 98% were prescribed aspirin and 88% were dispensed aspirin within the 3 months of discharge. In the first year, 72% had an aspirin MPR  $\ge$  0.8 and 71% maintained this in year 3. Fifty-nine percent were maintained on both aspirin and a statin in the third year, but 20% were maintained on neither. Regression analysis identified the independent predictors of inadequate maintenance in the third year as age < 45 years, no prior statin, and Māori and Pacific ethnicity.

**CONCLUSION:** Longer-term maintenance of evidenced-based secondary prevention medications after ACS is suboptimal despite high levels of initial prescribing and dispensing. Understanding the barriers to longer-term maintenance is required to improve patient outcomes.

**KEYWORDS:** Acute coronary syndromes; secondary prevention; statin; aspirin

2016;8(3):238–249. doi:10.1071/HC16013 Published online 20 September 2016

### **CORRESPONDENCE TO: Andrew J. Kerr** Department of Cardiology, Middlemore Hospital,

J PRIM HEALTH CARE

<sup>1</sup> Counties Manukau District Health Board; and

University of Auckland, New Zealand

<sup>2</sup> Counties Manukau District Health Board, New Zealand

<sup>3</sup>Section of Epidemiology

<sup>4</sup>Waikato District Health

Board and University of Auckland, New Zealand:

and National Heart Foundation, New Zealand

and Biostatistics, University of Auckland, New Zealand

Middlemore Hospital, Otahuhu, Auckland 93311, New Zealand Andrew.Kerr@ middlemore.co.nz Introduction

Over 15,000 patients are admitted to New Zealand (NZ) hospitals with an acute coronary syndrome (ACS) every year.<sup>1</sup> There is robust evidence to support early initiation and long-term use of antiplatelet and statin medications to improve outcomes in patients after ACS,<sup>2–5</sup> and poor adherence is associated with increased risk of rehospitalisation and mortality.<sup>6</sup> A previous NZ national analysis reported that only two-thirds of patients who present with an ACS are adequately maintained on a statin in the three years post-discharge.<sup>7</sup> However, it is not known whether this is due to sub-optimal initiation at the time of hospital discharge or poor longer-term maintenance. Furthermore, there is no published data in NZ on adherence to aspirin after ACS.

In NZ, the All New Zealand Acute Coronary Syndrome Quality Improvement (ANZACS-QI) registry captures data, including discharge prescriptions, on ACS patients. By anonymously linking ANZACS-QI registry data to national routine datasets, both initial medication dispensing and subsequent maintenance, can be tracked.<sup>8</sup>

The aim of this study was to better understand the relative importance of sub-optimal medication initiation versus poor longer-term maintenance after ACS. This will help inform quality improvement initiatives to improve secondary prevention medication management. The ANZACS-QI cohort was linked to national datasets to track the use of statins and aspirin following an ACS event, from initial prescribing and dispensing at the time of hospital discharge to subsequent maintenance up to three years post-discharge.

### Methods

### **Cohort and data collection**

The study cohort was identified from the ANZACS-QI registry. The registry is a web-based electronic database that captures a mandatory dataset that includes patient demographics, admission ACS risk stratification, cardiovascular risk factors, investigations and management, inpatient outcomes and medications prescribed at discharge. Details regarding data collection have previously been reported.<sup>8,9</sup> The registry is subject to monthly auditing to ensure capture of > 95% of all patients admitted to coronary care units (CCUs), and an annual audit to check the accuracy of data entry.

For this study, at least three years of postdischarge follow-up time was required. This was available only for Middlemore and Waikato Hospital patients. The study cohort therefore comprised consecutive New Zealand residents aged 35–84 years who presented to those hospitals with a confirmed diagnosis of myocardial infarction (MI) or unstable angina from 4 August 2007 to 5 July 2011. Only the first admission for each patient in the time period was used. MI was defined according to the contemporary universal definition.<sup>10,11</sup> Patients were excluded if they died

### WHAT GAP THIS FILLS

What is already known: Prior New Zealand studies suggest that only approximately two-thirds of patients who present with an acute coronary syndrome (ACS) are maintained on a statin/aspirin post-discharge. This could be due to sub-optimal initiation or poor longer-term adherence.

What this study adds: Longer-term maintenance of evidenced-based secondary prevention medications after ACS is suboptimal despite high levels of initial prescribing and dispensing.

within 90 days of discharge or spent less than 90 days out of hospital over the follow-up period. Medication dispensing data, hospitalisation and mortality data required for assessment of medication maintenance were obtained by individual linkage to routine national datasets, as previously described.<sup>12</sup> An encrypted version of the National Health Index Number (NHI), a unique identifier assigned to everyone who uses health and disability support services (> 98% of the population),<sup>13</sup> was used to anonymously link in-hospital ANZACS-QI patient records to the national datasets. The encryption and linkage methodology has previously been described.<sup>8</sup>

### Data and definitions

Data collected in the ANZACS-QI registry has been previously described in detail.<sup>14</sup> Variables used for this study included age, sex, ethnicity, prior statin use, diabetes, smoking status, history of cardiovascular disease (CVD), coronary intervention (coronary artery bypass grafting (CABG) or percutaneous coronary intervention (PCI) and a global measure of ACS risk (the Global Registry of ACS (GRACE) score).<sup>15</sup> Sociodemographic variables and residency status were derived from the linked national dataset. For patients in whom more than one ethnic group was recorded, ethnicity was prioritised, in accordance with health sector protocols, in the following order: indigenous Māori, Pacific, Indian, and NZEO/ other.16 Socioeconomic deprivation was assessed by the NZDep06 score, a census-based small area 10-point index of deprivation based on the person's domicile.<sup>17</sup> Prior statin use was obtained from the national pharmaceutical claims dataset

and was defined as having a statin dispensed during the 90-day period before index admission.

### Main outcome measure

Statin and aspirin use over a 3-year follow-up period was assessed by calculating a medication possession ratio (MPR).<sup>18</sup> The MPR is the number of days the drug was assumed to be in a patient's possession (based on dispensed drugs) divided by the number of days spent out of hospital from

Table 1. Acute coronary syndrome cohort description

Cohort spread (total population)	<i>N</i> = 1846
Age, years	
Mean ± s.d.	63.0 ± 11.8
Median (IQR)	63 (54–72)
Gender, <i>n</i> (%)	
Male	1258 (68.1)
Female	588 (31.9)
Ethnicity, n (%)	
European/other	1279 (69.3)
Māori	234 (12.7)
Pacific	177 (9.6)
Indian	156 (8.5)
NZDep, <i>n</i> (%)	
Least deprived (1–3)	407 (22.0)
Intermediate (4–7)	568 (30.8)
Most deprived (8–10)	868 (47.0)
Missing	3 (0.2)
Hospital, <i>n</i> (%)	
Middlemore	1087 (58.9)
Waikato	759 (41.1)
History of CVD	724 (39.2)
History of CHF	155 (8.4)
Smokers*	339/1087 (31.2)
Diabetes*	287/1087 (26.4)
Coronary procedure	
CABG	248 (13.4)
PCI	874 (47.4)
Medical management	724 (39.2)
Granger Grace score (inpatient risk $\ge$ 3%)	617 (33.4)

\* Data only available for Middlemore Hospital. Data are *n* (%).

s.d. (standard deviation); IQR (interquartile range); NZDep (New Zealand Deprivation); CVD (cardiovascular disease); CHF (chronic heart failure); CABG (coronary artery bypass grafting); PCI (percutaneous coronary intervention). the date of hospital discharge through to the end of the follow-up period or the date of death, whichever came first. The possession of medications during 80% or more of follow-up time (i.e. MPR  $\geq$  0.8) was used to classify those adequately maintained on medications, as reported in other studies.<sup>6</sup> We also considered MPR = 0, indicating no dispensing at all.

### **Ethics**

Linkage of the ANZACS-QI and national datasets has been approved by the National Multi Region Ethics Committee (MEC/07/19/EXP).

### **Statistical analysis**

A Chi-square test or Fisher's exact test was used where appropriate to examine the association between categorical variables. Logistic regression modelling was used to assess the variables associated with the maintenance of statin and aspirin medication (MPR  $\ge 0.8$ ) in the third year. Variables entered into the model were age, gender, ethnicity, NZ Deprivation, hospitals, prior use of statin/aspirin, type of ACS, current smoker, diabetes, history of CVD, coronary procedure and Granger Grace score with a MPR  $\ge 0.8$  for statin and aspirin, respectively. The adjusted odds ratios are reported.

Statistical analysis was performed using SAS statistical software (SAS version 9.4; Cary, NC, USA).

### Results

### Cohort

Between 4 August 2007 and 5 July 2012, there were 1846 patients aged 35–84 years who survived at least 30 days post-discharge and had at least 3 years of follow up in the national datasets, and were admitted to Middlemore and Waikato Hospital CCUs. There were 1784 patients alive in the second year and 1723 in the third year (Table 1).

The mean age of patients was 63.0 years, with 68% male, 69% European/Other, 13% Māori, 10% Pacific and 9% Indian. Fifty-nine percent of the cohort was from the Middlemore region and 41% from the Waikato region.

### Statin prescribing and dispensing

Ninety-five percent of the 1846 patients were prescribed a statin at discharge, and 92% were dispensed a statin within three months (Fig. 1). Statin prescribing at discharge was high across all ethnic groups (94–97%, P = 0.2687). Statin prescribing was slightly higher in men (96%) than women (92%) (P < 0.001). In those under 65 years of age, statin prescribing was 97%, while in those over the age of 65 years, it was 93% (P = 0.001) (Fig. 2). There were no differences in the prescribing of statins at discharge according to NZDep(06) classification (95%) (P = 0.843) (Table 2).

Overall, only 75% of patients had a MPR  $\ge$  0.8 in the first year, and this was maintained in only 67% of survivors in year 3. In year 3, 33% had an ideal MPR of 1, and 1 in 10 patients had no statin dispensed.

In the third year, the independent predictors of sub-optimal dispensing, by multi-variable logistic regression, were age < 45 years (P < 0.001), no prior use of statins (P < 0.001), medical management of coronary artery disease (P = 0.041), and Pacific (P < 0.001) and Māori (P = 0.012) ethnicity (Table 3).

### Aspirin prescribing and dispensing

Of the 1846 patients, 98% were prescribed aspirin and 88% had this dispensed within 3 months of discharge. Aspirin prescribing was similar among all ethnic groups (97–98%). Aspirin prescribing was similar regardless of age or gender. In the first year, 72.1% had a MPR  $\geq$  0.8, and 70.6% maintained this in year 3 (Appendix 1). In the third year, 1 in 10 patients were dispensed no aspirin.

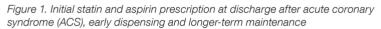
In the third year, the independent predictors for inadequate maintenance were the same as for statins; age < 45 years (P < 0.001), no prior use of aspirin (P < 0.001), medical management of coronary artery disease (P = 0.028) and Pacific (P < 0.001) and Māori (P = 0.002) ethnicity (Appendix 2).

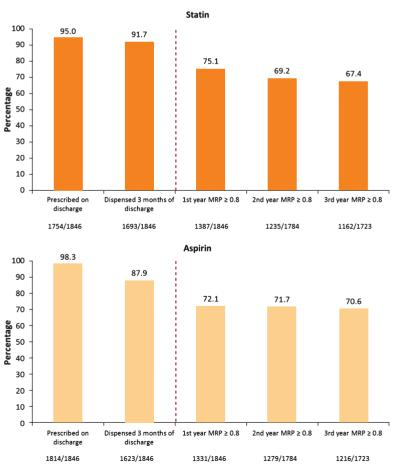
# Comparison of aspirin and statin maintenance

In the third year post-discharge, 59% of patients were dispensed aspirin and statin consistently; 19% received either aspirin or statin, but 21% were not maintained on either (Table 4).

### Discussion

Following an ACS admission, secondary prevention is key to reducing further ischaemic events following the index event. These events are common and in New Zealand, there is a one year case fatality of 21% following an ACS admission.<sup>1</sup> As such, understanding secondary prevention practice and barriers to optimal care across the health continuum is essential to improve outcomes. In this study, we report high use of statins

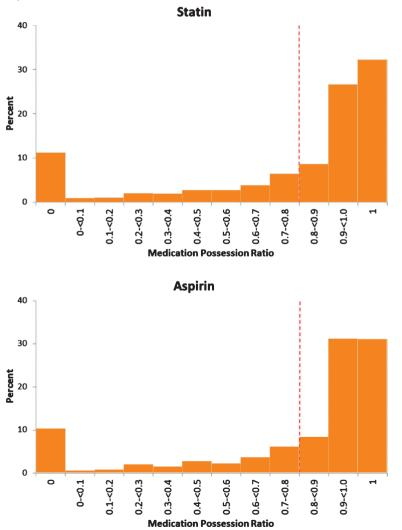




and aspirin, in over 90% of patients, at discharge post-ACS. Despite this, adequate maintenance of either medication was seen in only approximately three-quarters of patients in the first year post-discharge, and two-thirds in the third year. By the third year, only sixty percent were maintained on both a statin and aspirin, with one in five being maintained on neither medication.

The gap between the initial prescribing and dispensing of aspirin (98 vs 88%, respectively) was

Figure 2. Distribution of medication possession ratios (MPR) for aspirin and statin in the third year post-discharge after an acute coronary syndrome (ACS). An MPR = 0 indicates that no medication was dispensed in that year and MPR = 1means that the patient was dispensed medication sufficient to cover all the days the patient was alive and not hospitalised during this period. All MPRs between 0 and 1 indicate that some medication was dispensed but insufficient to cover all days



larger than that for statin (95 vs 92%, respectively). In NZ, aspirin, but not statin medication, is available over the counter without a prescription, which may account for this small difference. Despite this, it is cheaper for patients to obtain aspirin on prescription and it is routine practice to prescribe low-dose aspirin alongside other medications, so it is not surprising to find that the maintenance levels of aspirin and statin in the first and third years post-discharge are comparable.

The lower maintenance rates for statins in our cohort are similar to that found in a prior analysis using a NZ national ACS cohort. In a 2007 cohort studied by Grey et al., the reported statin MPRs were  $\geq 0.8$  in the first and third year post-ACS admission in 69% and 66% of patients, respectively.<sup>18</sup> In a similar national cohort that included patients discharged after ACS, as well as those with angina, 59% of patients had a statin MPR at 1 year that was  $\geq 0.8$ .<sup>19</sup> That study provided a valuable insight into the possible reasons for patients not being maintained on a statin. In particular, it was reported that of the ~40% of patients with a MPR < 0.8, one-quarter was not dispensed any lipid-lowering drugs, one-quarter received alternative lipid-lowering drugs, onequarter stopped statins, and the remaining onequarter were intermittent statin users. Prior large observational studies have reported ~10% intolerance due to the statin-specific side-effects of myalgia and myopathy,<sup>20,21</sup> and real or perceived intolerance to statins may explain these findings, so it is very unlikely that 30% of patients do not receive statins due to intolerance. This is supported by the finding in our study that 20% of patients were not adequately maintained on aspirin or a statin by year three. Aspirin intolerance is guite uncommon and we are not aware of any pathophysiological reason why aspirin and statin intolerance should coexist. As such, we believe it is highly unlikely that 20% of patients were intolerant to both aspirin and statins. Further support for this conclusion comes from our finding that in year 3, only 10% of patients were dispensed no statin (similar for aspirin), whereas 20% received some statin, but less than the MPR cut-off of 0.8. It is unlikely that by the third year many of those patients receiving intermittent statin or aspirin are truly intolerant, as intolerance is very likely to have been diagnosed in the first two years. These

observations suggest that patient and practice factors other than medication intolerance are probably important for at least half of those not maintained on medication. This conclusion is further supported by the lower maintenance in particular groups, in particular younger patients and Māori and Pacific patients, in whom there is no known higher risk of statin intolerance.<sup>12</sup>

Table 2. Initial statin prescription	Prescribed statin at discharge	Dispensed statin within 3 months from	Statin Number and percentages with a MPR ≥ 0.8 <sup>‡</sup>		
n (%)	n/N (%)	discharge	1st year	2nd year	3rd year
Overall	1754/1846 (95.0)	1693/1846 (91.7)	1387/1846 (75.1)	1235/1784 (69.2)	1162/1723 (67.4)
Age (years) < 45 45- < 65 65- < 85 <i>P-value</i>	120/124 (96.8) 821/848 (96.8) 813/874 (93.0) 0.001	114/124 (91.9) 783/848 (92.3) 796/874 (91.1) 0.636	80/124 (64.5) 615/848 (72.5) 692/874 (79.2) < 0.001	63/124 (50.8) 571/838 (68.1) 601/822 (73.1) < 0.001	60/122 (49.2) 541/827 (65.4) 561/774 (72.5) < 0.001
Gender Male Female <i>P-value</i>	1212/1258 (96.3) 542/588 (92.2) < 0.001	1170/1258 (93.0) 523/588 (88.9) <i>0.003</i>	943/1258 (75.0) 444/588 (75.5) <i>0.799</i>	863/1219 (70.8) 372/565 (65.8) <i>0.035</i>	814/1182 (68.9) 348/541 (64.3) <i>0.062</i>
Ethnicity European/other Māori Pacific Indian <i>P-value</i>	1207/1279 (94.4) 225/234 (96.2) 172/177 (97.2) 150/156 (96.2) 0.269	1168/1279 (91.3) 220/234 (94.0) 161/177 (91.0) 144/156 (92.3) 0.553	992/1279 (77.6) 165/234 (70.5) 110/177 (62.1) 120/156 (76.9) < 0.001	886/1234 (71.8) 148/225 (65.8) 99/174 (56.9) 102/151 (67.5) 0.001	832/1185 (70.2) 133/216 (61.6) 94/171 (55.0) 103/151 (68.2) < 0.001
NZDep Least deprived (1–3) Intermediate (4–7) Most deprived (8–10) Missing <i>P-value (exclude</i> <i>comparison to missing</i> <i>data)</i>	389/407 (95.6) 540/568 (95.1) 823/868 (94.8) 2/3 (66.7) 0.843	376/407 (92.4) 527/568 (92.8) 788/868 (90.8) 2/3 (66.7) 0.352	326/407 (80.1) 442/568 (77.8) 618/868 (71.2) 1/3 (33.3) 0.001	281/394 (71.3) 406/548 (74.1) 548/839 (65.3) 0/3 (0) 0.002	259/378 (68.5) 382/525 (72.8) 521/817 (63.8) 0/3 (0) 0.003
Hospital Middlemore Waikato <i>P-value</i>	1044/1087 (96.0) 710/759 (93.5) <i>0.015</i>	999/1087 (91.9) 694/759 (91.4) 0.720	797/1087 (73.3) 590/759 (77.7) 0.031	711/1059 (67.1) 524/725 (72.3) 0.021	665/1026 (64.8) 497/697 (71.3) 0.005
Prior use of statin* Yes No <i>P-value</i>	762/783 (97.3) 992/1063 (93.3) < 0.001	741/783 (94.6) 952/1063 (89.6) <i>&lt; 0.001</i>	669/783 (85.4) 718/1063 (67.5) <i>&lt; 0.001</i>	590/748 (78.9) 645/1036 (62.3) < 0.001	572/716 (79.9) 590/1007 (58.6) < 0.001
ACS type STEMI NSTEMI Unstable angina <i>P-value</i>	387/399 (97.0) 1039/1094 (95.0) 328/353 (92.9) <i>0.037</i>	378/399 (94.7) 1010/1094 (92.3) 305/353 (86.4) < 0.001	311/399 (77.9) 821/1094 (75.1) 255/353 (72.2) 0.194	235/344 (68.3) 731/1050 (69.6) 269/390 (69.0) 0.895	244/377 (64.7) 676/1008 (67.1) 242/338 (71.6) 0.136
Smokers <sup>†</sup> Yes No <i>P-value</i>	324/339 (95.6) 720/748 (96.3) <i>0.593</i>	310/339 (91.4) 689/748 (92.1) <i>0.709</i>	228/339 (67.3) 569/748 (76.1) 0.002	196/331 (59.2) 515/728 (70.7) < 0.001	187/321 (58.3) 478/705 (67.8) <i>0.003</i>
Diabetes <sup>†</sup> Yes No <i>P-value</i>	278/287 (96.9) 766/800 (95.8) 0.406	264/287 (92.0) 735/800 (91.9) <i>0.953</i>	221/287 (77.0) 576/800 (72.0) 0.100	199/273 (72.9) 512/786 (65.1) <i>0.019</i>	176/261 (67.4) 489/765 (63.9) <i>0.305</i>

### Table 2. Initial statin prescription at discharge post-ACS, early dispensing and longer-term maintenance

(Continued)

#### Table 2. (Continued)

	Prescribed statin at discharge	Dispensed statin within 3 months from		umber and percenta a MPR ≥ 0.8‡	nber and percentages with a MPR ≥ 0.8 <sup>‡</sup>	
n (%)	<i>n</i> /N (%)	discharge	1st year	2nd year	3rd year	
History of CVD Yes No <i>P-value</i>	670/724 (92.5) 1084/1122 (96.6) < 0.001	646/724 (89.2) 1047/1122 (93.3) <i>0.002</i>	549/724 (75.8) 838/1122 (74.7) 0.580	489/679 (72.0) 746/1105 (67.5) <i>0.045</i>	461/640 (72.0) 701/1083 (64.7) <i>0.002</i>	
Coronary procedure CABG PCI Medical management <i>P-value</i>	242/248 (97.6) 841/874 (96.2) 671/724 (92.7) 0.001	234/248 (94.4) 814/874 (93.1) 645/724 (89.1) 0.004	201/248 (81.0) 675/874 (77.2) 511/724 (70.6) 0.001	185/245 (75.5) 604/858 (70.4) 446/681 (65.5) 0.008	174/241 (72.2) 570/838 (68.0) 418/644 (64.9) 0.106	
Granger Grace score (inpatient risk ≥ 3%) Yes No <i>P-value</i>	576/617 (93.4) 1178/1229 (95.9) 0.020	567/617 (91.9) 1126/1229 (91.6) <i>0.839</i>	480/617 (77.8) 907/1229 (73.8) 0.061	410/575 (71.3) 825/1209 (68.2) 0.190	373/539 (69.2) 789/1184 (66.6) <i>0.292</i>	

\* Definition of prior use of statin: those who were dispensed statin within 90 days before index admission.

<sup>†</sup> Data only available for Middlemore Hospital.

<sup>‡</sup> The cohort had to survive more than 30 days into their 1st, 2nd and 3rd year for the analysis.

NZDep (New Zealand Deprivation); MPR (medication possession ratio); ACS (acute coronary syndrome); STEMI (ST-elevation myocardial infarction); NSTEMI (non ST-elevation MI); CVD (cardiovascular disease); CABG (coronary artery bypass grafting); PCI (percutaneous coronary intervention).

# What are the predictors of maintenance?

The independent predictors of lower statin and aspirin maintenance in year 3 were similar and include age < 45 years, no prior use of the medication, medical management and Māori or Pacific ethnicity. In patients < 45 years, statins were prescribed in 97% and dispensed for 93% within 3 months. However, only 65% consistently received a statin in year 1, and this dropped off to 49% by year 3. This has been noted in previous studies.<sup>18</sup> Young patients who have had an ACS event have the highest lifetime risk of a further cardiovascular event, and hence benefit the most from secondary prevention, but may mistakenly perceive themselves as being at lower risk due to their age.<sup>22</sup>

Despite the high rates of initial prescribing of statin and aspirin across the ethnic groups, the longer-term maintenance of both statin and aspirin was lower in Pacific and Māori people compared with other ethnic groups. The reasons for these ethnic differences are likely to be multifactorial, but may in part be related to differences in understanding of the benefits and risks of medications, language and/or cultural barriers that may lead to differential access to ongoing health care and health behaviours. In view of the disparity in outcomes for both Māori and Pacific patients after ACS,<sup>1</sup> improving long-term medication management is an obvious target for the health system.

### **Clinical implications**

Supporting longer-term medication management for ACS patients begins during the hospital admission and is supported by in-hospital and early post-discharge cardiac rehabilitation. In NZ, it then continues under the supervision of the primary care team. Continuation of medications of proven clinical benefit, which have been started in hospital, requires optimal performance across this care continuum. Important components include the involvement of the cardiac rehabilitation team while the patient is in hospital, attendance at culturally appropriate cardiac rehabilitation programmes after discharge, primary care-based medication adherence support and regular recalls by the primary care team to ensure re-prescription of medication continues after discharge.

### Limitations

We used dispensing of statin and aspirin as a marker of maintenance, but not everyone who is dispensed a drug routinely is necessarily taking the medication. We have also not taken into account the dosing and type of statin used, but we did include anyone who is on a statin regardless of type or dosage. In addition, there may be a low number of patients who are appropriately changed to another anti-platelet agent or an anticoagulant medication late after discharge.

### Conclusion

Longer-term maintenance of evidenced-based secondary prevention medications after ACS events is suboptimal despite high levels of initial prescribing and dispensing. Initiatives to improve our understanding of the barriers to care across the health continuum, with emphasis on post-discharge care, are required to improve patient outcomes.

### References

- Grey C, Jackson R, Wells S, et al. Twenty-eight day and one-year case fatality after hospitalisation with an acute coronary syndrome: a nationwide data linkage study. Aust N Z J Public Health. 2014;38:216–20. doi:10.1111/1753-6405.12241
- Antithrombotic Trialists' (ATT) Collaboration. Aspirin in the primary and secondary prevention of vascular disease: collaborative meta-analysis of individual participant data from randomised trials. Lancet. 2009;373:1849–60. doi:10.1016/S0140-6736(09)60503-1
- Cholesterol Treatment Trialists' (CTT) Collaborators. The effects of lowering LDL cholesterol with statin therapy in people at low risk of vascular disease: meta-analysis of individual data from 27 randomised trials. Lancet. 2012;380:581–90. doi:10.1016/S0140-6736(12)60367-5
- Cholesterol Treatment Trialists' (CTT) Collaborators. Efficacy and safety of cholesterol-lowering treatment: prospective meta-analysis of data from 90,056 participants in 14 randomised trials of statins. Lancet. 2005;366:1267– 78. doi:10.1016/S0140-6736(05)67394-1
- Afilalo J, Duque G, Steele R, et al. Statins for secondary prevention in elderly patients: a hierarchical bayesian meta-analysis. J Am Coll Cardiol. 2008;51:37–45. doi:10.1016/j.jacc.2007.06.063
- Ho PM, Bryson CL, Rumsfeld JS. Medication adherence: its importance in cardiovascular outcomes. Circulation. 2009;119:3028–35. doi:10.1161/CIRCULATIONA-HA.108.768986
- Grey C, Jackson R, Wells S, et al. Maintenance of statin use over 3 years following acute coronary syndromes: a national data linkage study (ANZACS-QI-2). Heart. 2014;100:770–4. doi:10.1136/heartjnl-2013-304960
- 8. Kerr AJ, Looi JL, Garofalo D, et al. Acute Predict: a clinician-led cardiovascular disease quality improvement

project (Predict-CVD 12). Heart Lung Circ. 2010;19:378– 83. doi:10.1016/j.hlc.2010.02.016

- Kerr AJ, Lin A, Lee M, et al. Risk stratification and timing of coronary angiography in acute coronary syndromes: are we targeting the right patients in a timely manner? (ANZACS-QI 1). N Z Med J. 2013;126:69–80.
- Thygesen K, Alpert JS, Jaffe AS, et al. Third universal definition of myocardial infarction. Eur Heart J. 2012;33:2551–67. doi:10.1093/eurheartj/ehs184

Table 3. Predictors of statin maintenance in year 3 post-discharge post-ACS admission (statin MPR  $\ge$  0.8, n = 1723)

	Adjusted odds ratio (95% Cl)	<i>P</i> -value				
Age (years)						
<45 45-65 65-85	0.37 (0.25 – 0.54) 0.72 (0.58 – 0.89) 1.00	< 0.001 0.002 -				
Gender						
Male Female	1.00 0.82 (0.66 – 1.01)	- 0.062				
Ethnicity						
European/other Māori Pacific Indian	1.00 0.68 (0.50 – 0.92) 0.52 (0.37 – 0.72) 0.91 (0.63 – 1.31)	-0.012 < 0.001 0.614				
NZDep						
Least deprived (1–3) Intermediate (4–7) Most deprived (8–10)	1.00 1.23 (0.92 – 1.64) 0.81 (0.62 – 1.05)	– 0.166 0.109				
Hospital						
Middlemore Waikato	0.74 (0.60 – 0.91) 1.00	0.005 -				
Prior use of statin						
Yes No	2.81 (2.25 – 3.50) 1.00	< 0.001 -				
ACS type						
STEMI NSTEMI Unstable angina	1.00 1.11 (0.87 – 1.42) 1.37 (1.00 – 1.89)	-0.412 0.05				
History of CVD						
Yes No	1.40 (1.13 – 1.74) 1.00	0.002				
Coronary procedure						
CABG PCI Medical management	1.000.82 (0.60 – 1.12) 0.71 (0.52 – 0.99)	-0.217 0.041				
Granger Grace score (inpatient risk ≥ 3%)						
Yes No	1.13 (0.90 – 1.40) 1.00	0.293 -				

ACS (acute coronary syndrome); MPR (medication possession ratio); CI (confidence interval); NZDep (New Zealand Deprivation); STEMI (ST-elevation myocardial infarction); NSTEMI (non ST-elevation MI); CVD (cardiovascular disease); CABG (coronary artery bypass grafting); PCI (percutaneous coronary intervention).

Table 4. Comparison of statin and aspirin maintenance in the third year postdischarge

	3rd year statin, <i>n</i> (%)				
	MPR < 0.8	MPR ≥ 0.8	Total		
3rd year aspirin					
MPR < 0.8	369 (21.4)	138 (8.0)	507 (29.4)		
MPR ≥ 0.8	192 (11.1)	1024 (59.4)	1216 (70.6)		
Total	561 (32.6)	1162 (67.4)	1723 (100)		

MPR (medication possession ratio).

- Thygesen K, Alpert JS, White HD. Universal definition of myocardial infarction. Eur Heart J. 2007;28:2525–38. doi:10.1093/eurheartj/ehm355
- Kerr A, Exeter D, Hanham G, et al. Effect of age, gender, ethnicity, socioeconomic status and region on dispensing of CVD secondary prevention medication in New Zealand: the Atlas of Health Care Variation CVD cohort (VIEW-1). N Z Med J. 2014;127:39–69.
- Ministry of Health. National Health Index data dictionary (version 5.3). Wellington, New Zealand: Ministry of Health; 2009.
- Kerr AJ, Mustafa A, Lee M, et al. Ethnicity and revascularisation following acute coronary syndromes: a 5-year cohort study (ANZACS-QI-3). N Z Med J. 2014;127(1393):38–51.
- Granger CB, Goldberg RJ, Dabbous O, et al. Global Registry of Acute Coronary Events I. Predictors of hospital mortality in the global registry of acute coronary events. Arch Intern Med. 2003;163:2345–53. doi:10.1001/ archinte.163.19.2345
- Ministry of Health. Ethnicity data protocols for the health and disability sector. Wellington, New Zealand: MOH; 2004.
- 17. Salmond C, Crampton P, Atkinson J. NZDep2006 index of deprivation. Wellington: Department of Public Health, Wellington School of Medicine and Health Sciences; 2007.
- Grey C, Jackson R, Wells S, et al. Maintenance of statin use over 3 years following acute coronary syndromes: a national data linkage study (ANZACS-QI-2). Heart. 2014;100:770–4. doi:10.1136/heartjnl-2013-304960
- Thornley S, Marshall R, Chan WC, et al. Four out of ten patients are not taking statins regularly during the 12 months after an acute coronary event. Eur J Prev Cardiol. 2012;19:349–57. doi:10.1177/1741826711403069
- 20. Bruckert E, Hayem G, Dejager S, et al. Mild to moderate muscular symptoms with high-dosage statin therapy in hyperlipidemic patients-the PRIMO study. Cardiovasc Drugs Ther. 2005;19:403–14. doi:10.1007/s10557-005-5686-z
- Nichols GA, Koro CE. Does statin therapy initiation increase the risk for myopathy? An observational study of 32,225 diabetic and nondiabetic patients. Clin Ther. 2007;29:1761–70. doi:10.1016/j.clinthera.2007.08.022
- 22. Kerr A, Exeter DJ, Hanham G, et al. Effect of age, gender, ethnicity, socioeconomic status and region on dispensing of CVD secondary prevention medication in New Zealand: the Atlas of Health Care Variation CVD cohort (VIEW-1). N Z Med J. 2014;127(1400):39–69.

### ACKNOWLEDGEMENTS

Our thanks go to the medical and nursing staff at Middlemore and Waikato Hospitals for entering the ANZACS-QI registry data, and to the National Health Board Analytic Services and Pharmac for enabling use of the national datasets. The ANZACS-QI software was developed and supported by Enigma Solutions (Auckland, New Zealand).

#### FUNDING

This research project has been supported by the Health Research Council. Dr Turaga was supported by the Middlemore Hospital Cardiac Trust. Associate Professor Kerr is supported by Middlemore Hospital and by the Health Research Council. Corina Grey has held a Health Research Council Clinical Fellowship and is currently a National Heart Foundation Fellow.

**COMPETING INTERESTS** None.

	Prescribed aspirin at	Dispensed aspirin within	Aspirin Number and percentages with a MPR ≥ 0.8		
	discharge <i>n</i> /N (%)	3 months from discharge	1st year	2nd year	3rd year
Overall	1814/1846 (98.3)	1623/1846 (87.9)	1331/1846 (72.1)	1279/1784 (71.7)	1216/1723 (70.6)
Age (years) < 45 45–65 65–85 <i>P-value</i>	121/124 (97.6) 835/848 (98.5) 858/874 (98.2) 0.744	108/124 (87.1) 728/848 (85.8) 787/874 (90.0) <i>0.027</i>	73/124 (58.9) 578/848 (68.2) 680/874 (77.8) < 0.001	64/124 (51.6) 598/838 (71.4) 617/822 (75.1) < 0.001	64/122 (52.5) 571/827 (69.0) 581/774 (75.1) < 0.001
Gender Male Female <i>P-valu</i> e	1239/1258 (98.5) 575/588 (97.8) <i>0.283</i>	1108/1258 (88.1) 515/588 (87.6) <i>0.763</i>	912/1258 (72.5) 419/588 (71.3) <i>0.581</i>	880/1219 (72.2) 399/565 (70.6) <i>0.493</i>	851/1182 (72.0) 365/541 (67.5) <i>0.05</i> 6
Ethnicity European/other Māori Pacific Indian <i>P-value</i>	1259/1279 (98.4) 227/234 (97.0) 176/177 (99.4) 152/156 (97.4) 0.209	1117/1279 (87.3) 216/234 (92.3) 150/177 (84.7) 140/156 (89.7) <i>0.078</i>	934/1279 (73.0) 161/234 (68.8) 113/177 (63.8) 123/156 (78.8) 0.010	920/1234 (74.6) 146/225 (64.9) 100/174 (57.5) 113/151 (74.8) < 0.001	872/1185 (73.6) 136/216 (63.0) 96/171 (56.1) 112/151 (74.2) < 0.001
NZDep Least deprived (1–3) Intermediate (4–7) Most deprived (8–10) Missing <i>P-value</i> (exclude comparison to missing data)	402/407 (98.8) 557/568 (98.1) 852/868 (98.1) 3/3 (100) 0.668	354/407 (87.0) 500/568 (88.0) 768/868 (88.5) 1/3 (33.3) 0.744	300/407 (73.7) 405/568 (71.3) 625/868 (72.0) 1/3 (33.3) 0.703	296/394 (75.1) 404/548 (73.7) 579/839 (69.0) 0/3 (0) 0.041	277/378 (73.3) 384/525 (73.1) 555/817 (67.9) 0/3 (0) 0.056
Hospital Middlemore Waikato <i>P-value</i>	1070/1087 (98.4) 744/759 (98.0) 0.504	938/1087 (86.3) 685/759 (90.3) <i>0.010</i>	753/1087 (69.3) 578/759 (76.2) 0.001	737/1059 (69.6) 542/725 (74.8) <i>0.017</i>	692/1026 (67.4) 524/697 (75.2) 0.001
Prior use of aspirin* Yes No <i>P-valu</i> e	775/784 (98.9) 1039/1062 (97.8) <i>0.098</i>	725/784 (92.5) 898/1062 (84.6) < 0.001	668/784 (85.2) 663/1062 (62.4) < 0.001	601/739 (81.3) 678/1045 (64.9) < 0.001	.563/701 (80.3) 653/1022 (63.9) < 0.001
ACS type STEMI NSTEMI Unstable angina <i>P-valu</i> e	394/399 (98.7) 1075/1094 (98.3) 345/353 (97.7) 0.569	346/399 (86.7) 967/1094 (88.4) 310/353 (87.8) 0.678	281/399 (70.4) 793/1094 (72.5) 257/353 (72.8) 0.696	269/390 (69.0) 758/1050 (72.2) 252/344 (73.3) <i>0.37</i> 5	258/377 (68.4) 702/1008(69.6) 256/338 (75.7) 0.061
Smokers <sup>†</sup> Yes No <i>P-value</i>	331/339 (97.6) 739/748 (98.8) <i>0.155</i>	282/339 (83.2) 656/748 (87.7) 0.045	216/339 (63.7) 537/748 (71.8) <i>0.008</i>	207/331 (62.5) 530/728 (72.8) 0.001	197/321 (61.4) 495/705 (70.2) <i>0.005</i>
Diabetes <sup>†</sup> Yes No <i>P-value</i>	281/287 (97.9) 789/800 (98.6) <i>0.402</i>	257/287 (89.5) 681/800 (85.1) <i>0.062</i>	212/287 (73.9) 541/800 (67.6) 0.049	202/273 (74.0) 535/786 (68.1) <i>0.06</i> 7	187/261 (71.6) 505/765 (66.0) <i>0.094</i>

Appendix 1. Initial aspirin prescription at discharge after ACS, early dispensing and longer-term maintenance

(Continued)

### Appendix 1. (Continued)

	Prescribed aspirin at discharge	aspirin at aspirin within MPR ≥ 0.8		ages with a	
	n/N (%)	discharge	1st year	2nd year	3rd year
History of CVD Yes No <i>P-value</i>	710/724 (98.1) 1104/1122 (98.4) 0.597	631/724 (87.2) 992/1122 (88.4) <i>0.418</i>	547/724 (75.6) 784/1122 (69.9) <i>0.008</i>	503/679 (74.1) 776/1105 (70.2) <i>0.079</i>	475/640 (74.2) 741/1083 (68.4) <i>0.011</i>
Coronary procedure CABG PCI Medical management <i>P-value</i>	245/248 (98.8) 869/874 (99.4) 700/724 (96.7) < 0.001	227/248 (91.5) 785/874 (89.8) 611/724 (84.4) 0.001	194/248 (78.2) 656/874 (75.1) 481/724 (66.4) < 0.001	185/245 (75.5) 635/858 (74.0) 459/681 (67.4) 0.006	177/241 (73.4) 616/838 (73.5) 423/644 (65.7) 0.003
Granger Grace score (inpatient risk ≥ 3%) Yes No <i>P-valu</i> e	598/617 (96.9) 1216/1229 (98.9) <i>0.002</i>	547/617 (88.7) 1076/1229 (87.6) <i>0.492</i>	460/617 (74.6) 871/1229 (70.9) <i>0.096</i>	413/575 (71.8) 866/1211 (71.5) <i>0.804</i>	385/539 (71.4) 831/1184 (70.2) <i>0.600</i>

\* Definition of prior use of statin: those who were dispensed aspirin within 90 days before index admission.

<sup>†</sup> Data only available for Middlemore Hospital.

<sup>+</sup> The cohort had to survive more than 30 days into their 1st, 2nd and 3rd year for the analysis.

ACS (acute coronary syndrome); MPR (medication possession ratio); NZDep (New Zealand Deprivation); STEMI (ST-elevation myocardial infarction); NSTEMI (non ST-elevation MI); CVD (cardiovascular disease); CABG (coronary artery bypass grafting); PCI (percutaneous coronary intervention).

	Adjusted odds ratio (95% Cl)	<i>P</i> -value
Age (years)		
<45	0.37 (0.25 – 0.54)	< 0.001
45-65	0.74 (0.60 – 0.92)	0.008
65–85	1.00	-
Gender		
Male	1.00	-0.056
Female	0.81 (0.65 – 1.01)	
Ethnicity		
European/other	1.00	-0.002
Māori	0.61 (0.45 – 0.83)	<0.001
Pacific	0.46 (0.33 – 0.64)	0.878
Indian	1.03 (0.70 – 1.52)	
NZDep		
Least deprived (1-3)	1.00	-0.963
Intermediate (4–7)	0.99 (0.74 – 1.34)	0.062
Most deprived (8–10)	0.77 (0.59 – 1.01)	

Appendix 2. Predictors of aspirin maintenance in year 3 post-discharge after ACS admission (statin MPR  $\ge$  0.8, n = 1723)

Appendix 2. (Continued)

	Adjusted odds ratio (95% CI)	<i>P</i> -value		
Hospital				
Middlemore	0.68 (0.55 – 0.85)	0.001		
Waikato	1.00	-		
Prior use of aspirin				
Yes	2.31 (1.84 – 2.89)	< 0.001		
No	1.00	-		
ACS type				
STEMI	1.00	-0.664		
NSTEMI	1.06 (0.82 – 1.37)	0.031		
Unstable angina	1.44 (1.04 – 2.00)			
History of CVD				
Yes	1.33 (1.07 – 1.65)	0.011		
No	1.00	-		
Coronary procedure				
CABG	1.00	-0.984		
PCI	1.00 (0.73 – 1.39)	0.028		
Medical management	0.69 (0.50 – 0.96)			
Granger Grace score (inpatient risk ≥ 3%)				
Yes	1.06 (0.85 – 1.33)	0.600		
Νο	1.00	-		

ACS (acute coronary syndrome); MPR (medication possession ratio); CI (confidence interval); NZDep (New Zealand Deprivation); STEMI (ST-elevation myocardial infarction); NSTEMI (non ST-elevation MI); CVD (cardiovascular disease); CABG (coronary artery bypass grafting); PCI (percutaneous coronary intervention).