Supplementary Material

Carbonized Waste Cotton/Stearic Acid Composites for Photo-Thermal Conversion and Heat Storage

Haifeng Li, A,B,C Nian Li, A,C Cheng Zhang, A Tingting Zhao, A Lidong Sun, A,B Mengya Shang, A,B Cui Liu, A Yongqiang Zhou, A,B Shudong Zhang, A,D and Zhenyang Wang A,D

^AInstitute of Intelligent Machines, Chinese Academy of Sciences, Hefei 230031, China.

^BUniversity of Science and Technology of China, Hefei 230026, China.

^CThese authors contributed equally to this work.

 $^{D}Corresponding \ authors. \ Email: \ sdzhang@iim.ac.cn; \ zywang@iim.ac.cn$

Table S1 Resistance (R) and electrical conductivity (σ) of C-SA composites and pure SA.

sample	R (Ω)	σ (S/m)
pure SA	>108	< 10 ⁻⁶
SA (95 wt%)	1.2×10^{3}	0.5
SA (90 wt%)	2.1×10^{2}	2.6
SA (85 wt%)	47.2	11.8
SA (80 wt%)	14.5	38.3
SA (70 wt%)	6.8	81.7

The composites were applied as heating sources in thermoelectric device. The electrical conductivity was calculated by the formula below:

$$\sigma = \frac{l}{RA}$$

where, I is the length of the sample and A is the area with the contact of sample and electrode. SA was an insulating material. With the increase of BCF content, the electrical conductivity of the composites increased to the maximum 81.7 S/m at 70 wt% SA.




Fig. S1 Digital photos of BCF before and after compression of 1 kg weight.




Fig. S2 Contact angle of composites (85 wt% SA).



Fig. S3 Under the light for 10 min, the change of composites (85 wt% SA) and pure SA

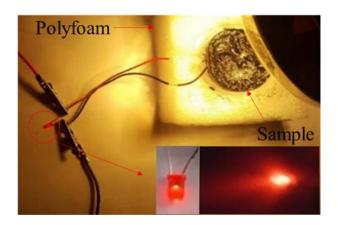


Fig. S4 The thermoelectric system to light up red LED with strong brightness.