Supplementary Material

Effectiveness of dogs for detecting feral cat scats in wheatbelt reserves of Western Australia

G. Barry Baker^{A,B,I}, Steven Candy^C, Sue Robinson^D, J. Anthony Friend^E, Mark Holdsworth^D, Katrina Jensz^A, Manda Page^{F,G} and Dave Algar^H

^ALatitude 42 Environmental Consultants, 114 Watsons Road, Kettering, Tas. 7155, Australia. ^BInstitute for Marine and Antarctic Studies, University of Tasmania, 20 Castray Esplanade, Battery Point, Tas. 7004, Australia.

^cSCandy Statistical Modelling, 70 Burwood Drive, Blackmans Bay, Tas. 7052, Australia. ^DForest Hill Conservation Dogs, Forest Hill Road, Sandford, Tas. 7020, Australia.

^EBiodiversity and Conservation Science, Department of Biodiversity, Conservation and Attractions, 120 Albany Highway, Albany, WA 6330, Australia.

^FBiodiversity and Conservation Science, Department of Biodiversity, Conservation and Attractions, 17 Dick Perry Avenue, Technology Park Western Precinct, Kensington, WA 6151, Australia.

^GQueensland Parks and Wildlife Service and Partnerships, 55 Priors Pocket Road, Moggill, Qld 4070, Australia.

^HDepartment of Biodiversity, Conservation and Attractions, Locked Bag 104, Bentley Delivery Centre, WA 6983, Australia.

¹Corresponding author. Email: barry.baker@latitude42.com.au

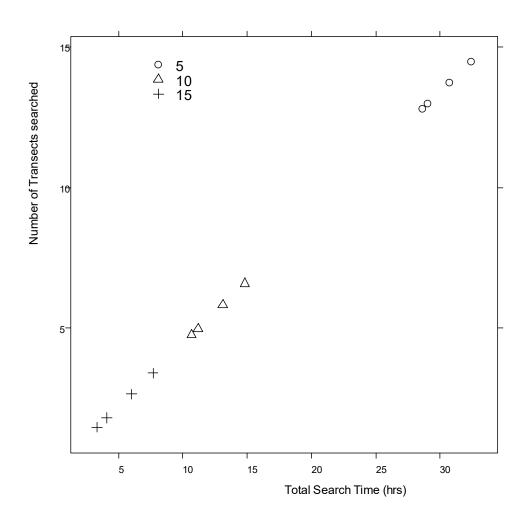
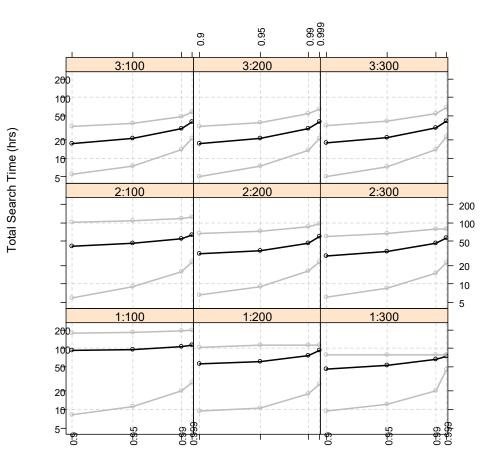


Figure S1. Average number of transects versus average total search time to achieve target detection probabilities of 0.9, 0.95, 0.99 and 0.999 (identified by increasing values of search time) for 5, 10, and 15 cats, and using transects placed at 100 m centres.



Probability of at least one scat detection

Figure S2. Total search time versus probability of a least one scat detection as a simulated search proceeded along 1.5 km transects for a sample of transects. The simulation applied the scat detection function and search time function (no cross-wind, average temperature of 15 °C). Quadrats were 150 m long by 100 m wide as in the experimental study. Panel labels show for three mutually exclusive areas, of 505 ha each, how many were occupied by a cat (all 3, 2, or 1) for a reserve area of 1,515 ha, and the spacing of transects used to search for scats. Sample transects searched were 100 m apart, 200 m apart, or 300 m apart. Scat-occupied quadrats were randomly selected within occupied areas (15 scats per cat, one per quadrat, aged from 2 to 30 days exposure at start of search). Unoccupied quadrats were assigned a probability of no detection of 1 and a search was terminated for a simulation when the probability achieved the highest nominal value of 0.999 (90% support bounds: grey lines).

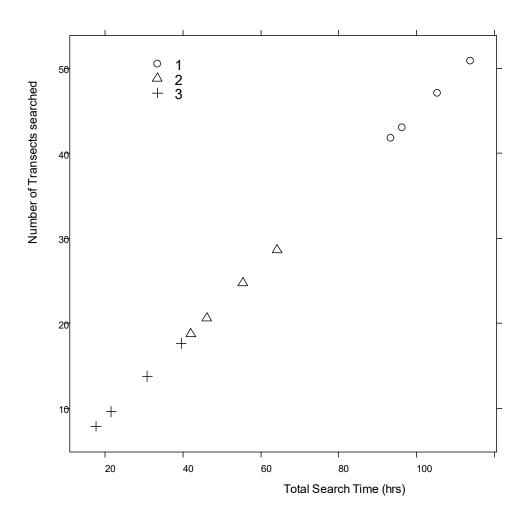


Figure S3. Average number of transects versus average total search time for transects 100 m apart for 1, 2, and 3 cats.